FIGHTER FK1225 EURO 5 · 4x2 · MANUAL OR ALLISON AUTO







SPECIFICATIONS - FIGHTER FK1225

MODEL

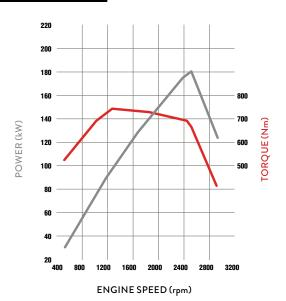
4x2 FK1225	6 SP.	MAN	STEEL SUSP. FK62FHZ1RFAC(D)
4x2 FK1225	6 SP.	MAN	STEEL SUSP. FK62FLZ1RFAC(D)
4x2 FK1225	5 SP.	AUTO	STEEL SUSP. FK62FLZ1RFAL(D)
4x2 FK1225	5 SP.	AUTO	AIR SUSP. FK65FLZ1RFAL(D)

ENGINE

Engine Version	FUSO 6M60-9AT1 Diesel		
Configuration	6 Cyl. In-line OHC, 4-Valve		
Туре	Variable Geometry Turbo Charged Air to Air Intercooler		
Displacement	7.5 litre (7,545cc)		
Power ECE Nett	177kW @ 2500rpm		
Torque ECE Nett	745Nm @ 1400rpm		
Power (JIS Gross)*	184kW (250ps)@ 2500rpm		
Torque (JIS Gross)*	761Nm (561lb/ft) @ 1400rpm		
Maximum Engine Speed (rpm)	2900		
Compression Ratio	16.0:1		
Cooling System/Oil Cooler	Water Cooled with Viscous Fan, 23L. Engine Oil Cooler		
Air Cleaner	Paper Element Type with Restrictor Indicator. Vertical Intake Mounted on Clean Air Side (RH)		
Cold Start Preheat	Standard		
Emission Control	Selective Catalytic Reduction (SCR) After-Treatment System (BlueTec), Positive Crankcase Ventilation (PCV)		
Emission Level	EURO 5 (ADR 80/03)		

*Calculated

<u>6M60-9AT1</u>



FUEL

Injection System	DENSO Common Rail System Electronically Controlled Direct Injection
Tank Type	Rectangular Steel Tank with Locking Cap
Fuel Capacity (L)	200
AdBlue Exhaust Fluid Capacity (L)	25

ELECTRICAL

Voltage	24V Negative Earth
Alternator Capacity	24V-80 amp
Battery Specification	Heavy Duty 2 x 12V, 100Ah/20hr
Headlamp Type	Halogen 2 x 70W/75W

WHEELBASE (mm)	G٧
4,270 (H)	12,0
5,210 (L)	12,0
5,210 (L)	12,0
5,210 (L)	12,0

GVM (kg) 12,000 12,000 12,000 12,000

GCM (kg) 20,000 20,000 20,000 20,000

~1	_U	П	~	-
-			-	

	Manual
Clutch Model	FUSO C7M38
Туре	Single Plate Cerametallic 380mm
Operation/Specification	Air Assisted Hydraulic

TRANSMISSION			
	Manual	Auto	
Version	FUSO Manual M070S6-OD	Allison Automatic 2500 Series	
Type/Speeds	6 with Air Assisted Gearshift	5 Speed with Power / Economy Mode	
Features	Synchromesh 2nd-6th	Generation 5 Control Systems	
Ratios	1st: 6.807 2nd: 4.172 3rd: 2.396 4th: 1.504 5th: 1.000 6th: 0.774 Rev. 6.807	1st: 3.512 2nd: 1.896 3rd: 1.439 4th: 1.000 5th 0.737 Rev. 5.086	
PTO Opening	LH Side	LH and RH Side	
Torque Convertor/Stall Torque Ratio	N/A	TC222/1.58	
Automatic Transmission Fluid Cooling	N/A	Cooler mounted in front of radiator	

Manual Auto Type P10 P8 Universal Joint Needle Roller

FRONT AXLE	
Axle	FUSO F500T "I" Beam
Design Capacity (kg)	5,000
Max Operating Capacity (kg)	5,000

FRONT SUSPENSION

Туре	Taper Leaf Spring + Double Acting Shock Absorbers. Stabilizer Bar standard (FK62 models)
Size (mm)	1,300 x 70

REAR AXLE

	1,300 x 70	 	
Ξ			

Axle	FUSO D052 Full	Floating Hypoid
Design Capacity (kg)	9,500	
Max Operating Capacity (kg)	9,200	
Ratio	Manual 4.875:1	Auto 5.428:1

REAR SUSPENSION					
Туре	Steel Suspension	Air Suspension			
Details	Multi Leaf Spring + Stabiliser Bar	Trailing Arm + Air Dump Control and Double Acting Shock Absorbers			
Size Main Leaves (mm)	1,300 x 70	Air Spring (2 x 270 dia. per axle)			
Size Helper Leaves (mm)	900 x 70	Trailing Arm (2 leaf)			

SPECIFICATIONS - FIGHTER FK1225

STEERING

Power Assisted

Tilt/Telescopic Adjustable Steering Wheel

BRAKES	
Туре	Full Air, Dual Circuit, FUSO Taper Roller, Automatic Brake adjustment, ABS
ASR (Traction Control)	Yes (Not available on auto model)
Size Front / Rear (mm)	370 x 150
Park Brake	Rear Wheel Spring Actuated
Auxiliary	Exhaust Brake
Compressor	Water Cooled, 340cc Single Cylinder with Air Dryer

WHEELS AND TYRES

Wheel Type	7, Single Piece Disc
Wheel Size	19.5 x 6.75DC-147-13t
Wheel Stud Pattern	8 Stud 275mm PCD ISO
Tyre Size All	265/70R19.5
Spare Tyre Carrier	Provided

CHASSIS

Туре	Parallel Channel
Size (mm)	230 × 80 × 8.0
Width (mm)	844

Refer to the bodybuilders guidelines on the Fuso website (www.fuso.co.nz) before mounting a body or modifying the chassis

INSTRUMENTS

Gauges	Speedometer with Odometer, Tachometer; Air Pressure (2), Fuel Level; Water Temperature		
Colour Information	Fuel Consumption; Service Indicators		
Display	Hour Meter and Tripmeter		

STANDARD FEATURES

Airbag	Driver's Air Bag and Seat Belt Pre-tensioners				
Hill Start System	Yes (Not available on auto model)				
Cab Cooling and Heating	Air Conditioner/Heater/Demister				
Accessory Power	24V Accessory Power Outlet/Cigar Lighter				
Audio	AM/FM + USB + Bluetooth Hands Free				
Driving	Central Locking, Electric Windows Cruise Control, LH Transom Window Cup Holders (4), Rear Quarter Glass Fluorescent Cabin Lamp and Interior Reading Lamps, Engine Idle Speed Control				
Storage	Centre Seat Storage Console; Rear Bunk Storage Pocket, Dash Storage Tray 2 DIN Glove Compartment, 1 Single and 1 Double DIN Slot for Accessories, Overhead Storage Pocket with Lid, RH Door Storage Pocket				
Cab: External	Roof Mounting Points (max. static load 70kg) Front End-Outline Marker Lamps				
Chassis	Mounted Tool Box, Reverse Warning Buzzer				

CAB FEATURES

-				
Туре	All Steel Forward Control, Manual Tilt 44 deg.			
Mounting	Hydroelastic Susp. 4 Point			
Colour	Natural White (W31)			
Interior	Fully Trimmed			
Windscreen	Laminated Tinted			
Windscreen Wipers	2 Speed + Intermittent Cycle with Integrated Washer Nozzles			
Door	90 degree Opening Angle			
Rear Vision Mirrors	Remote/Heated with Convex Spotter (Both Sides)			
Seating Capacity	3			
Seat Belts	2 ELR Lap Sash, 1 Lap			
Seat (driver)	ISRI Air Susp. + Auto Levelling, Height, Tilt, Lumbar, Bolster and Dampening Adjust, Integral Headrest, Fabric Trim			
Seats (passenger)	Centre: Low Back with Fabric Trim and forward folding, H Passenger: Fixed Base with Reclining Seat Back, Integral Headrest and Fabric Trim			

SERVICE INTERVALS

30,000km full service / 15,000km safety inspection 30,000km full service intervals, depending on application/use. 15,000km safety inspection, with greasing, required for reliability and to maintain warranty cover.

WARRANTY

3 years / 150,000km Tipper body covered by 12mth / unlimited km warranty. Refer to terms and conditions in the FUSO warranty booklet for full details.

OPTIONS

6.2" Touchscreen Media Unit AM/FM/DAB + USB + AUX, Apple CarPlay and Android Auto, Wi-Fi enabled for internet radio, Bluetooth, 32GB storage capacity, HD Reverse Camera included Additional cameras for Media Unit (up to 4) Truck Specific GPS Navigation Reverse Sensors Tyre Pressure Monitoring System (up to 36 tyres) Wireless Phone Charging Pocket Extended Warranty: Additional 2yrs / 150,000km

PERFORMANCE

	Manual	Auto
Turning Circle (kerb to kerb - metres)	H = 15.2 L = 18.2	18.2
Electronically Speed Limited to (km/h):	100	100
Engine Speed (rpm) at 90km/hr (top gear)	2130	2260
Gradeability at Rated GVM (theoretical)*	45%	37%
Gradeability at Rated GCM (theoretical)*	26%	22%
*Theoretical performance only. Actual perform	ance may vary under dif	ferent conditions

KERB WEIGHTS AND MAX AXLE LOADS (kg)

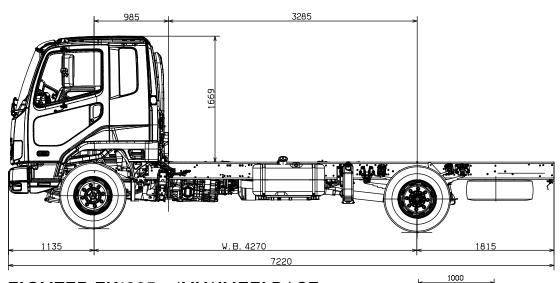
		Vehicle Ratings**		Max Axle Loadings**		Kerb Weights*		
Model		GVM	GCM	Front	Rear	Front	Rear	Total
4x2 FK1225 6 Sp. Man Steel Susp. FK62FH	Z1RFAC(D)	12,000	20,000	5,000	9,200	2,320	1,550	3,870
4x2 FK1225 6 Sp. Man Steel Susp. FK62FL	Z1RFAC(D)	12,000	20,000	5,000	9,200	2,440	1,545	3,985
4x2 FK1225 5 Sp. Auto Steel Susp. FK62FL	Z1RFAL(D)	12,000	20,000	5,000	9,200	2,465	1,535	4,000
4x2 FK1225 5 Sp. Auto Air Susp. FK65FL	Z1RFAL(D)	12,000	20,000	5,000	9,200	2,460	1,590	4,050

* Weights (est.) includes 10L fuel and spare wheel and are subject to 2.5% variation (+/-)

** Vehicle ratings and max axle loadings may be limited by local regulations.

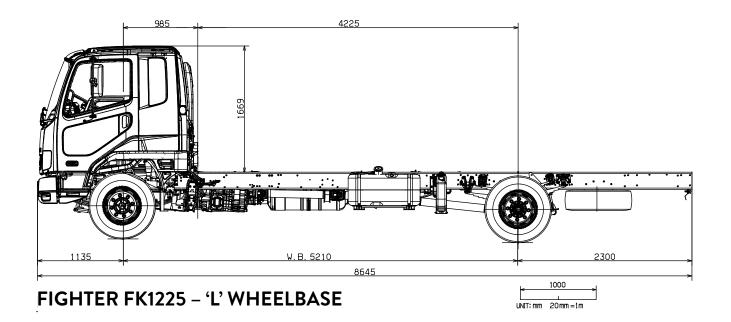
SPECIFICATIONS - FIGHTER FK1225

DIMENSIONS (mm)		DIMENSIONS (m	DIMENSIONS (mm) (continued)			
	H Wheelbase	L Wheelbase		H Wheelbase	L Wheelbase	
Wheelbase	4,270	5,210	Width Front Track	1,780	1,780	
Length Overall	7,220	8,645	Width Rear Track	1,710	1,710	
Height Overall	2,530	2,530	Width Frame	844	844	
Width Overall	2,270	2,270	Height Frame at Rear Axle	932	931	
Width Rear Axle	2,270	2,270			(Air Sus = 858 inflated)	



FIGHTER FK1225 – 'H' WHEELBASE

UNIT: mm 20mm = 1m



Scale = 1:50 (20mm = 1 metre). This scale is accurate when used on the original spec sheet, be aware that enlarging these illustrations can alter the scale and cause incorrect measurements. Fuso New Zealand and its authorised dealers always recommend customers seek professional advice from independent sources before commencing any engineering activities.

A policy of continual improvement means that specifications detailed in this brochure are subject to change without notice. Contact your authorised Fuso dealer to confirm current specifications. Fuso is a registered trademark of Mitsubishi Fuso Truck & Bus Corporation. Copyright © Fuso NZ (2021)

