# FIGHTER FN2428

**EURO 5 · 6x4 · MANUAL or ALLISON AUTO** 





**GVM:** 23,500kg



Power/Torque: 207kW/802Nm

Wheelbase:

**7** 4,300mm (K) / 5,650mm (R)

- 30,000km service intervals
- Isringhausen driver's seat
- 3yr / 200,000km Warranty (T&Cs inside)
- Light tare 12T nominal payload
- **■** High fuel-efficient engine



# **SPECIFICATIONS - FIGHTER FN2428 MWB**

#### MODEL

 6x4 FN2428
 9 SP.
 MAN
 STEEL SUSP.
 FN62FK2RFAK

 6x4 FN2428
 6 SP.
 AUTO
 STEEL SUSP.
 FN62FK2RFAM

 6x4 FN2428
 6 SP.
 AUTO
 STEEL SUSP.
 FN62FR2RFAM

#### WHEELBASE (mm)

Operation/Specification

4,300 (K) 4,300 (K) 5,650 (R)

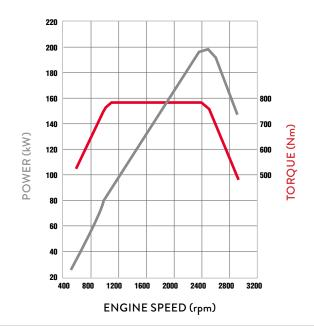
#### GVM (kg) (optional)

23,500 (18,000) 34,000 23,500 (18,000) 34,000 23,500 (18,000) 34,000

GCM (kg)

ENGINE	
Engine Version	FUSO 6M60-9AT2 Diesel
Configuration	6 Cyl. In-line OHC, 4-Valve
Туре	Variable Geometry Turbo Charged Air to Air Intercooler
Displacement	7.5 litre (7,545cc)
Power ECE Nett	199kW @ 2500rpm
Torque ECE Nett	785Nm @ 1100-2400rpm
Power (JIS Gross)*	207kW (281ps) @ 2500rpm
Torque (JIS Gross)*	802Nm (592lb/ft) @ 1100-2400rpm
Maximum Engine Speed (rpm)	2900
Compression Ratio	16.0:1
Cooling System/Oil Cooler	Water cooled with Viscous fan, 23.0L capacity. Engine oil cooler
Air Cleaner	Paper Element Type with Restrictor Indicator. Vertical Intake Mounted on Clean Air Side (RH)
Cold Start Preheat	Standard
Emission Control	Selective Catalytic Reduction (SCR) After-Treatment System (BlueTec), Positive Crankcase Ventilation (PCV)
Emission Level	Euro 5 (ADR 80/03)

6M60-9AT2
-----------



### **FUEL**

Injection System	DENSO Common Rail System Electronically Controlled Direct Injection	
Tank Type	K Wheelbase	R Wheelbase
	Rectangular Steel Tank with Locking Cap	Rectangular Alloy Tank with Locking Cap
Fuel Capacity (L)	200	400
AdBlue Exhaust Fluid Capacity (L)	40	40

<b>ELECTRICAL</b>	
Voltage	24V Negative Earth
Alternator Capacity	24V-80 amp
Battery Specification	Heavy Duty 2 x 12V, 100Ah/20hr
Headlamp Type	Halogen 2 x 70W/75W

# Clutch Model FUSO C7M38 Type Single Plate Cerametallic 380mm

Air Assisted Hydraulic

TRANSMISSION			
	Manual		Auto
Version	Eaton Manual I (Fuso Code M		Allison Automatic MD3500 (M100A6)
Type/Speeds	9 Speed		6 Speed
Features	Synchromesh 1	L-4H	Generation 5 Control Systems
Ratios	Low Range Low: 12.64 1st: 8.81 2nd: 6.55 3rd: 4.77 4th: 3.55	High Range 1st: 2.48 2nd: 1.85 3rd: 1.34 4th: 1.00 Rev: 13.21	1st: 4.593 2nd: 2.257 3rd: 1.535 4th: 1.000 5th 0.749 6th 0.651 Rev. 4.999
Torque Convertor/ Stall Torque Ratio	N/A		TC415/2.35
Automatic Transmission Fluid Cooling	N/A		2 Chassis Mounted Coolers (LH and RH Side)

#### **PROPELLER SHAFT**

LH Side and Rear

Туре	P140/P8
Universal Joint	Needle Roller

4 o'clock and 8 o'clock

#### **FRONT AXLE**

PTO Opening

Axle	FUSO F650T "I" Beam
Design Capacity (kg)	6,500
Max Operating Capacity (kg)	6,500

### FRONT SUSPENSION

Туре	Taper Leaf with Double Acting Shock Absorbers
Size (mm)	1,400 x 80 Leaves

REAR AXLE		
Туре	Full Floating Hypoid, Tand Drive with Inter-Axle Diff	
Axle Version	FUSO D10HT/10H	
Design Capacity (kg)	21,600	
Max Operating Capacity (kg)	21,600	
Ratio	<b>Manual</b> 5.142:1	<b>Auto</b> 6.166:1

## **SPECIFICATIONS - FIGHTER FN2428 MWB**

REAR SUSPENSION	
Туре	Mechanical Suspension
Details	Long Taper Leaf, 6 Rod Trunnion
Size Main Leaves (mm)	1,320 x 90

Size Main Leaves (mm)	1,320 x 90
STEERING	
Power Assisted	Tilt/Telescopic Adjustable Steering Wheel
BRAKES	
Туре	Full Air, Dual Circuit, FUSO Taper Roller, Automatic Brake adjustment, ABS
ASR (Traction Control)	Yes (Not available on auto model)
Size Front/Rear (mm)	410 x 150 / 410 x 200
Park Brake	Rear Wheel Spring Actuated
Auxiliary	Exhaust Brake
Compressor	Water Cooled, 340cc Single Cylinder with air dryer

WHEELS AND TYRES		
Wheel Type	10, Single Piece Steel Disc	
Wheel Size	22.5 x 8.25DC-165-13t	
Wheel Stud Pattern	10 stud 335mm PCD	
Tyre Size All	11R22.5	

CHASSIS	
Туре	Reinforced Parallel Channel
Size (mm)	280 x 90 x 8.0
Width (mm)	851 (includes outer frame reinforcement)

## **INSTRUMENTS**

Gauges	Speedometer with Odometer, Tachometer; Air Pressure (2); Fuel Level; Water Temperature			
Colour Information	Fuel Consumption; Service Indicators			
Display	Hour Meter and Tripmeter			

#### STANDARD FEATURES

Airbag	Driver's Air Bag and Seat Belt Pre-tensioner				
Hill Start System	Yes (Not available on auto model)				
Cab Cooling and Heating	Air Conditioner / Heater / Demister				
Accessory Power	24V Accessory Power Outlet / Cigar Lighter				
Audio	AM/FM + USB + Bluetooth Hands Free				
Driving	Central Locking; Electric Windows; Cruise Control; LH Transom Window; Cup Holders (4) Rear Quarter Glass; Fluorescent Cabin Lamp and Interior Reading Lamps; Engine Idle Speed Control				
Storage	Centre Seat Storage Console, Rear Bunk Storage Pocket, Dash Storage Tray 2 DIN Glove Compartment, 1 Single and 1 Double DIN Slot for Accessor, Overhead Storage Pocket with Lid RH Door Storage Pocket				
Cab: External	Roof Mounting Points (max. static load 70kg) Front End-Outline Marker Lamps				

#### **STANDARD FEATURES** (continued)

Chassis Chassis Mounted Tool Box; Reverse Warning Buzzer

CAB FEATU	RES			
Туре	All Steel Forward Control; Manual Tilt 44 deg.			
Mounting	Hydroelastic Susp. 4 Point			
Colour	Natural White (W31)			
Interior	Fully Trimmed			
Windscreen	Laminated Tinted			
Windscreen Wipers	2 Speed + Intermittent Cycle with Integrated Washer Nozzles			
Door	90 degree Opening Angle			
Rear Vision Mirrors	Remote Control / Heated with Convex Spotter (Both Sides)			
Seating Capacity	3			
Seat Belts	Lap Sash Belts for Outside Seating Positions Lap Belt for Centre Seat			
Seat (driver)	ISRI Air Susp. + Auto Levelling, Height, Tilt, Lumbar, Bolster and Dampening Adjust, Integral Headrest, Fabric Trim			
Seats (passenger)	Centre: Low Back with Fabric Trim and forward folding; Far Passenger: Fixed Base with Reclining Seat Back, Integral Headrest and Fabric Trim			

#### **OPTIONS**

6.2" Touchscreen Media Unit AM/FM/DAB + USB + AUX, Apple CarPlay and Android Auto, Wi-Fi enabled for internet radio, Bluetooth, 32GB storage capacity, HD Reverse Camera included Additional cameras for Media Unit (up to 4)

Truck Specific GPS Navigation

Reverse Sensors

Tyre Pressure Monitoring System (up to 36 tyres) Wireless Phone Charging Pocket Extended Warranty: Additional 2yrs / 100,000km

#### SERVICE INTERVALS

#### 30,000km full service / 15,000km safety inspection

30,000km full service intervals, depending on application/use.

15,000km safety inspection, with greasing, required for reliability and to maintain warranty cover.

#### WARRANTY

#### 3 years / 200,000km

Tipper body covered by 12mth / unlimited km warranty.

Refer to terms and conditions in the FUSO warranty booklet for full details.

#### PERFORMANCE Manual Turning Circle (kerb to kerb - metres) 15.6 K Wheelbase 15.6 R Wheelbase 18.0 Electronically Speed Limited to (km/hr): 100 Engine Speed (rpm) at 90km/hr (top gear) 1,895 2,185 37% 36% Gradeability at Rated GVM (theoretical)\* Gradeability at Rated GCM (theoretical)\*

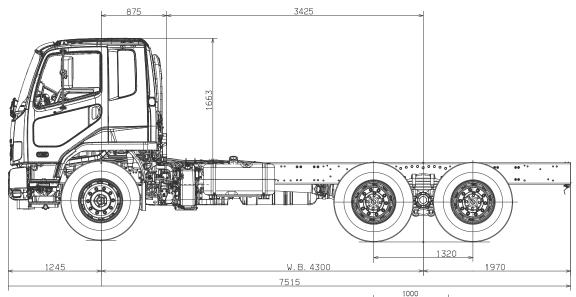
<sup>\*</sup>Theoretical performance only. Actual performance may vary under different conditions

		Vehicle Ratings**		Max Axle Loadings**		Kerb Weights*		
Model		GVM	GCM	Front	Rear	Front	Rear	Total
6x4 FN2428 9 Sp. Man Steel Susp.	FN62FK2RFAK	23,500	34,000	6,500	21,600	3,035	3,650	6,685
6x4 FN2428 6 Sp. Auto Steel Susp.	FN62FK2RFAM	23,500	34,000	6,500	21,600	3,080	3,725	6,805
6x4 FN2428 6 Sp. Auto Steel Susp.	FN62FR2RFAM	23,500	34,000	6,500	21,600	3,330	3,810	7,140
6x4 FN1828 9 Sp. Man Steel Susp.	FN62FK2RFAK(D)	18,000	34,000	6,500	21,600	3,035	3,650	6,685
6x4 FN1828 6 Sp. AutoSteel Susp.	FN62FK2RFAM(D)	18,000	34,000	6,500	21,600	3,080	3,725	6,805
6x4 FN1828 6 Sp. AutoSteel Susp.	FN62FR2RFAM(D)	18,000	34,000	6,500	21,600	3,330	3,810	7,140

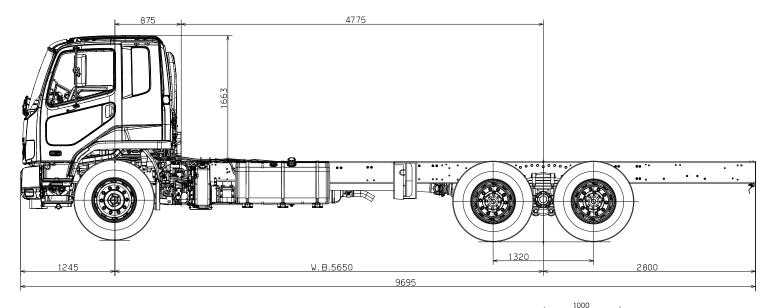
<sup>\*</sup> Weights (est.) includes 10L fuel and spare wheel and are subject to 2.5% variation (+/-). \*\* Vehicle ratings and max axle loadings may be limited by local regulations.

# **SPECIFICATIONS - FIGHTER FN2428 MWB**

DIMENSIONS (	mm)				
	K Wheelbase	R Wheelbase	_	K Wheelbase	R Wheelbase
Wheelbase	4,300	5,650	Width Front Track	1,925	1,925
Length Overall	7,515	9,695	Width Rear Track	1,850	1,850
Height Overall	2,675	2,670	Width Frame	851	851
Width Overall	2,470	2,470	Height Frame at Rear Axle	1,037	1,035
Width Rear Axle	2,470	2,470			



## FIGHTER FN2428 - 'K' WHEELBASE



#### FIGHTER FN2428 - 'R' WHEELBASE

UNIT: mm 20 mm = 1 m

Scale = 1:50 (20mm = 1 metre). This scale is accurate when used on the original spec sheet, be aware that enlarging these illustrations can alter the scale and cause incorrect measurements. Fuso New Zealand and its authorised dealers always recommend customers seek professional advice from independent sources before commencing any engineering activities.

A policy of continual improvement means that specifications detailed in this brochure are subject to change without notice. Contact your authorised Fuso dealer to confirm current specifications. Fuso is a registered trademark of Mitsubishi Fuso Truck & Bus Corporation. Copyright © Fuso NZ (2021)

